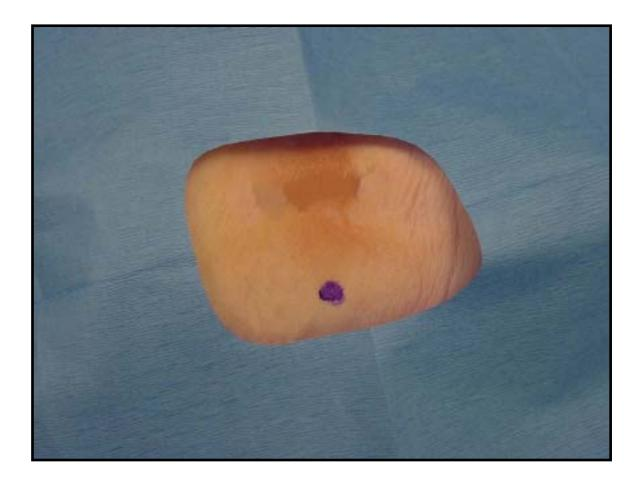
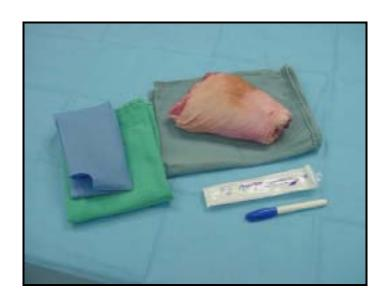
## **Skin/Tissue Biopsy**



## <u>Ingredients</u>

-Towels -Pork hock -Marking pen -Blue towel with window



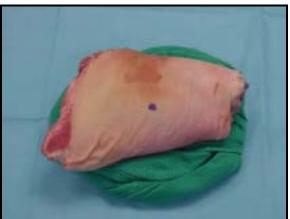
## <u>Steps</u>

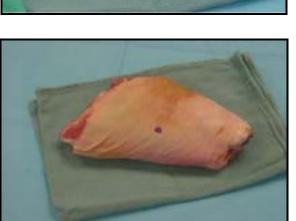
- 1. Defrost the pork hock at least 2 hours prior to the procedure
  - 2. Using a marking pen, draw a dot 5 mm in diameter for the biopsy

3. Roll up a wet towel as a donut ring to balance pork hock

4. A non-slide pad can be put underneath the model and towel "donut ring" for better stabilization.

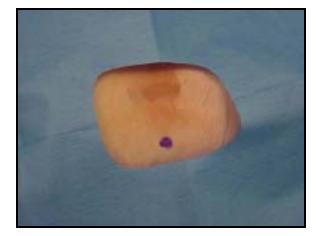








5. Drape with a blue covering



 $\ast\ast$  Both sides of the pork hock can and should be used  $\ast$ 

**NOTE:** To practice Tissue Biopsy, pig liver can be used